2021 Oregon Public Library Snapshot

Choose Library: STANFIELD PUBLIC LIBRARY



Member of

District of Cooperative: UCSLD

Staffing

1.25 (FTE) Total paid staff 0.39 Staff per 1,000 population served (0.53 statewide median, staff per 1,000 population served)

Programs & Services

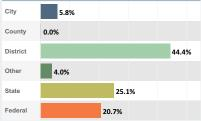
8,500 Library visits
2.65 Library visits per capita
3.61 statewide median

1,400 Reference transactions **not reported** Community meetings

54 Programs 5.476 Attendance

1,480 Public service hours

Operating Revenue by Source



Revenue & Expenditures

Revenue

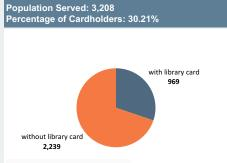
Total: \$206,775

Revenue per capita: \$64.46 Statewide median revenue per capita: \$53.10

Expenditures

Total: **\$152,491**

Staffing: \$98,844 Collections: \$53,647 Expenditures per capita: \$47.53 Statewide median expenditures per capita: \$46.63 Download PDF



Facilities & Technology

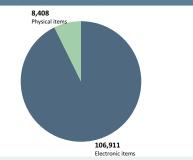
Statewide median: 45.2%

1 Public service outlet(s)
3,000 Total square footage (all outlets)
0.94 Square feet per capita
Statewide median: 0.86 sq. ft. per capita

2 Public computers 169 Public computer sessions

1,500 Wi-Fi sesssions
Wi-Fi extends outside building (left on 24/7)

Physical vs. Electronic Collections



Collections & Circulation

Physical collection 6,773 print 158 audio

158 audio 1,338 video

Electronic collection

72,697 e-books 34,214 e-audiobooks 0 video

Circulation

6,936 total 5,624 physical 1,312 electronic

7.158 items borrowed per patron
4.8 items borrowed per patron (statewide median)

This data is from the 2021 Oregon Public Library Statistical Report, an annual census of public library service measures collected by the State Library of Oregon, and self-reported by legally-established public libraries in Oregon. Null figures in this dashboard reflect null or unreported data. Please visit this page for more information: https://www.oregon.gov/library/libraries/Pages/Statistics.aspx